BUCKS COUNTY

URBAN / POPULATION • 626.220 / POPULATION UNDER 18 • 134.141



CHILD ABUSE REPORTS

10.7

■ SUBSTANTIATED ■ TOTAL

CASES OF REPEAT ABUSE

SUBSTANTIATED REPORTS

PER 1,000 CHILDREN

0.4

SUSPECTED

3





ALLEGATIONS

32 (43.2%)

Physical abuse/bodily injury

19 (25.7%)

Sexual abuse

8 (10.8%)

Reasonable likelihood of bodily injury

Serious physical neglect

4 (5.4%)

Likelihood of

3 (4 1%)

Serious mental injury

Munchausen Syndrome

0/40 > † o † o

2017 NEAR FATALITIES

2/88 > 12 10



7 (9.5%)

sexual abuse/exploitation

Engaging in per se acts

1 (1.4%)

O (0.0%)

2017 FATALITIES

By Proxy/medical abuse

2017 REPORTS OF **CHILD ABUSE**

■ TOTAL REPORTS

SUBSTANTIATED REPORTS

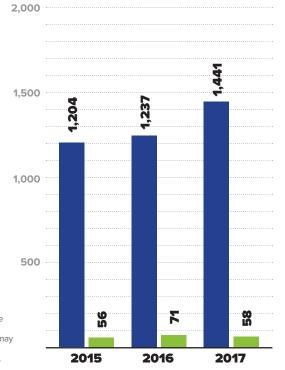
NOTE: CPS and GPS data reported were investigated and substantiated by the county children and youth agency and may vary from statewide data which include both county and regional investigations

\$11,830,904

EXPENDITURES CHILD ABUSE

INVESTIGATIONS AND GENERAL

PROTECTIVE SERVICES ASSESSMENTS



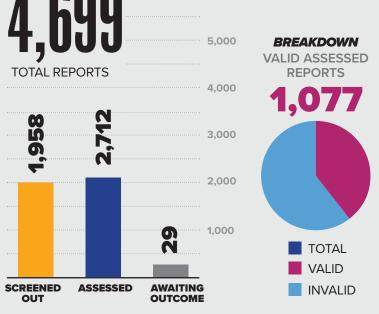






NOTE: Expenditures include only state funding





NUMBER OF CHILDREN ASSESSED

4,500 TOTAL

1,567

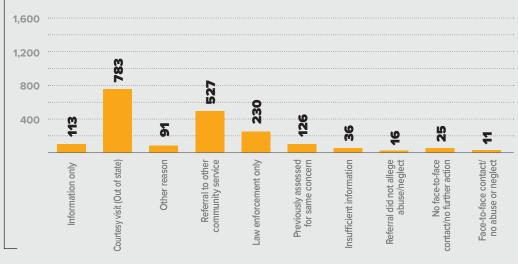
CHILDREN ASSESSED PER 1,000 CHILDREN

33.5 TOTAL

11.7 VALID



REPORTS SCREENED OUT BY REASON



VALID GPS ALLEGATIONS BY TYPE

2,570

TOTAL ALLEGATIONS

